

City of Edgewater 2017 Preliminary Tax Roll

Parcel Count

11,170 Real Property

1,910 Personal Property

83 Centrally Assessed

13,163 Total Parcels

Homestead Count

6,220

New Construction

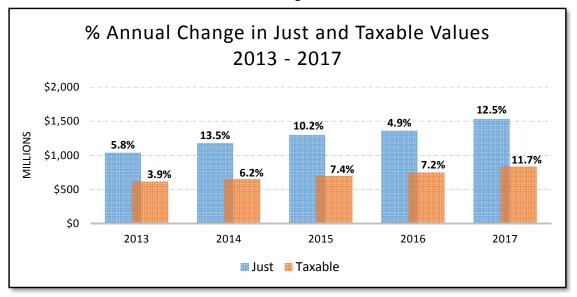
Just **\$10,010,007**

Taxable **\$8,583,918**


Annexations


Just **\$20,917,595**

Taxable \$18,048,068



Just Value		\$1,533,356,875	100%
Assessment Differentials	Reduction		
- Save Our Homes Differential (193.155, F.S.)	\$269,718,529		17.6%
- 10% Non-Homestead Assessment Increase Cap (193.1554, 193.1555, F.S.)	\$31,838,582		2.1%
- Agricultural Classification (193.461, F.S.)	\$22,896,327		1.5%
- Conservation Lands (193.501, F.S.)	\$0		0.0%
Sub Total	\$324,453,438		21.2%
Assessed Value		\$1,208,903,437	78.8%
Exemptions	Reduction		
- \$25,000 Homestead (193.031 (1)(a), F.S.)	\$155,387,305		10.1%
- Additional \$25,000 Homestead (193.031 (1)(b), F.S.)	\$120,762,015		7.9%
- Additional Homestead Age 65 & older up to \$50,000 (196.075, F.S.)	\$19,892,180		1.3%
- Additional Homestead Age 65 & older & 25yr Residence (196.075, F.S.)	\$0		0.0%
- \$25,000 Tangible Personal Property	\$6,810,209		0.4%
- Governmental Property	\$29,037,094		1.9%
- Institutional Property	\$17,768,434		1.2%
- Others (Widow, Widowers, Disability, Historic, Economic, etc.)	\$21,201,699		1.4%
Sub Total	\$370,858,936		24.2%
Tayahle Value		\$838 044 501	54 7%





Source: Larry Bartlett, Volusia County Property Appraiser