

Southeast Hospital District

2017 Preliminary Tax Roll

Parcel Count

57,742 Real Property

6,752 Personal Property

332 Centrally Assessed

64,826 Total Parcels

Homestead Count

22,439

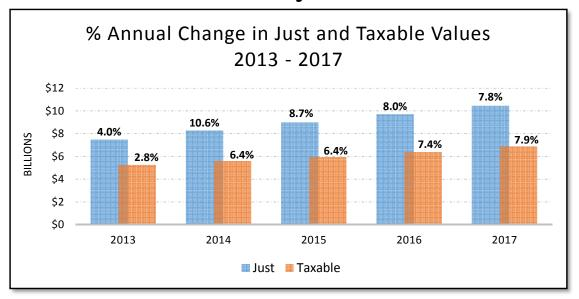
New Construction

Just **\$125,980,089**Taxable **\$111,170,961**


axable **3111,170,9**


Annexations

Just \$0
Taxable \$0



Just Value		\$10,460,970,068	100%
Assessment Differentials	Reduction		
- Save Our Homes Differential (193.155, F.S.)	\$1,387,384,222		13.3%
- 10% Non-Homestead Assessment Increase Cap (193.1554, 193.1555, F.S.)	\$272,435,264		2.6%
- Agricultural Classification (193.461, F.S.)	\$185,162,964		1.8%
- Conservation Lands (193.501, F.S.)	\$0		0.0%
Sub Total	\$1,844,982,450		17.6%
Assessed Value		\$8,615,987,618	82.4%
Exemptions	Reduction		
- \$25,000 Homestead (193.031 (1)(a), F.S.)	\$559,559,699		5.3%
- Additional \$25,000 Homestead (193.031 (1)(b), F.S.)	\$486,621,984		4.7%
- Additional Homestead Age 65 & older up to \$50,000 (196.075, F.S.)	\$0		0.0%
- Additional Homestead Age 65 & older & 25yr Residence (196.075, F.S.)	\$0		0.0%
- \$25,000 Tangible Personal Property	\$23,892,051		0.2%
- Governmental Property	\$450,179,145		4.3%
- Institutional Property	\$126,469,029		1.2%
- Others (Widow, Widowers, Disability, Historic, Economic, etc.)	\$89,882,047		0.9%
Sub Total	\$1,736,603,955		16.6%
Tavable Value		\$6 879 383 663	65.8%





Source: Larry Bartlett, Volusia County Property Appraiser