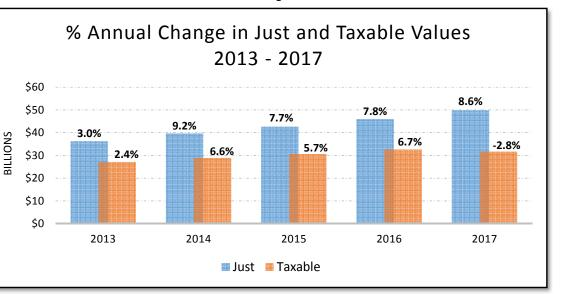


Parcel Count

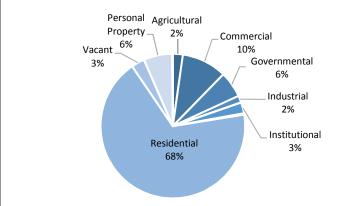
287,854 Real Property
44,990 Personal Property
1,632 Centrally Assessed
334,476 Total Parcels

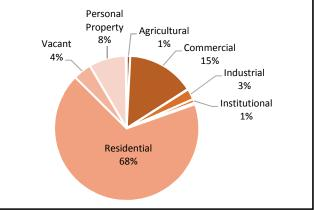
Homestead Count				
129,115				
New Construction				
Just	\$509,095,830			
Taxable	\$429,694,115			
Annexations				
Just	\$0			
Taxable	\$0			

St John's River Water Mgmt 2017 Preliminary Tax Roll



Just Value		\$49,898,011,673	100%
Assessment Differentials	Reduction		
- Save Our Homes Differential (193.155, F.S.)	\$5,911,306,526		11.8%
- 10% Non-Homestead Assessment Increase Cap (193.1554, 193.1555, F.S.)	\$1,060,874,578		2.1%
- Agricultural Classification (193.461, F.S.)	\$720,546,947		1.4%
- Conservation Lands (193.501, F.S.)	\$3,900		0.0%
Sub Total	\$7,692,731,951		15.4%
Assessed Value		\$42,205,279,722	84.6%
Exemptions	Reduction		
- \$25,000 Homestead (193.031 (1)(a), F.S.)	\$3,218,656,901		6.5%
- Additional \$25,000 Homestead (193.031 (1)(b), F.S.)	\$2,557,995,936		5.1%
- Additional Homestead Age 65 & older up to \$50,000 (196.075, F.S.)	\$0		0.0%
- Additional Homestead Age 65 & older & 25yr Residence (196.075, F.S.)	\$0		0.0%
 \$25,000 Tangible Personal Property 	\$179,236,981		0.4%
- Governmental Property	\$2,497,567,157		5.0%
- Institutional Property	\$1,704,515,476		3.4%
- Others (Widow, Widowers, Disability, Historic, Economic, etc.)	\$404,475,281		0.8%
Sub Total	\$10,562,447,732		21.2%
Taxable Value	с С	\$31,642,831,990	63.4%
2017 Just Value by Property Class	2017 Taxable Valu	e by Property Cla	<u>ss</u>





Source: Larry Bartlett, Volusia County Property Appraiser