

Parcel Count 287,854 Real Property

44,990 Personal Property

334,476 Total Parcels

Homestead Count

129,115

New Construction

Annexations

\$509.095.830

\$428,760,701

\$0

\$0

Just

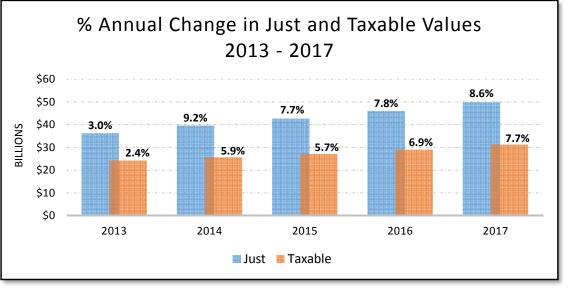
Just

Taxable

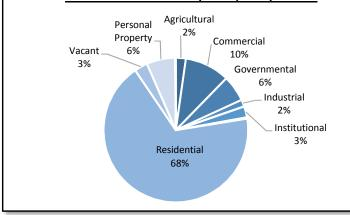
Taxable

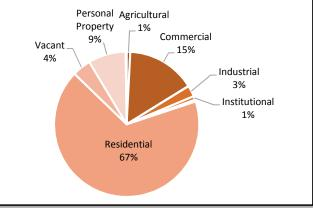
1,632 Centrally Assessed

Volusia Echo 2017 Preliminary Tax Roll



Just Value \$49,898,011,673 100% Assessment Differentials Reduction \$5,911,306,526 - Save Our Homes Differential (193.155, F.S.) 11.8% - 10% Non-Homestead Assessment Increase Cap (193.1554, 193.1555, F.S.) \$1,060,874,578 2.1% - Agricultural Classification (193.461, F.S.) \$720,546,947 1.4% - Conservation Lands (193.501, F.S.) 0.0% \$3,900 \$7,692,731,951 15.4% Sub Total Assessed Value \$42,205,279,722 84.6% Reduction Exemptions - \$25,000 Homestead (193.031 (1)(a), F.S.) \$3,218,656,901 6.5% - Additional \$25,000 Homestead (193.031 (1)(b), F.S.) \$2,557,995,936 5.1% - Additional Homestead Age 65 & older up to \$50,000 (196.075, F.S.) \$449,242,403 0.9% - Additional Homestead Age 65 & older & 25yr Residence (196.075, F.S.) \$20,986,577 0.0% - \$25,000 Tangible Personal Property \$179,236,981 0.4% - Governmental Property \$2,497,567,157 5.0% Institutional Property \$1,704,515,476 3.4% - Others (Widow, Widowers, Disability, Historic, Economic, etc.) \$404,475,281 0.8% Sub Total \$11,032,676,712 22.1% **Taxable Value** \$31,172,603,010 62.5% 2017 Just Value by Property Class 2017 Taxable Value by Property Class





Source: Larry Bartlett, Volusia County Property Appraiser