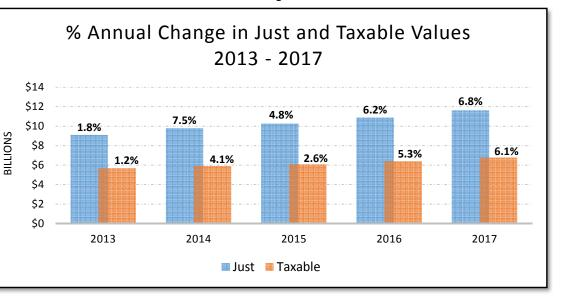


## **Parcel Count**

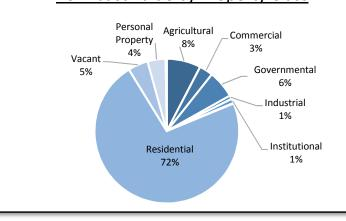
93,307 Real Property 8,561 Personal Property 659 Centrally Assessed 102,527 Total Parcels

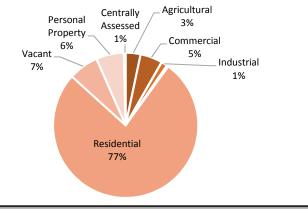
Homestead Count			
32,621			
New Construction			
Just	\$81,926,157		
Taxable	\$74,817,348		
Annexations			
Just	\$0		
Taxable	\$0		

## **Volusia County Fire District** 2017 Preliminary Tax Roll



Just Value		\$11,628,805,843	100%
Assessment Differentials	Reduction		
- Save Our Homes Differential (193.155, F.S.)	\$1,583,664,535		13.6%
- 10% Non-Homestead Assessment Increase Cap (193.1554, 193.1555, F.S.)	\$207,883,708		1.8%
- Agricultural Classification (193.461, F.S.)	\$520,829,546		4.5%
- Conservation Lands (193.501, F.S.)	\$3,900		0.0%
Sub Total	\$2,312,381,689		19.9%
Assessed Value		\$9,316,424,154	80.1%
Exemptions	Reduction		
- \$25,000 Homestead (193.031 (1)(a), F.S.)	\$811,196,844		7.0%
- Additional \$25,000 Homestead (193.031 (1)(b), F.S.)	\$639,498,826		5.5%
- Additional Homestead Age 65 & older up to \$50,000 (196.075, F.S.)	\$111,892,379		1.0%
- Additional Homestead Age 65 & older & 25yr Residence (196.075, F.S.)	\$9,760,136		0.1%
- \$25,000 Tangible Personal Property	\$25,860,624		0.2%
- Governmental Property	\$711,670,386		6.1%
- Institutional Property	\$116,061,929		1.0%
- Others (Widow, Widowers, Disability, Historic, Economic, etc.)	\$107,647,907		0.9%
Sub Total	\$2,533,589,031		21.8%
Taxable Value		\$6,782,835,123	58.3%
2017 Just Value by Property Class	s <u>2017 Taxable Value by Property Class</u>		





Source: Larry Bartlett, Volusia County Property Appraiser