

Volusia County MSD

2017 Preliminary Tax Roll

Parcel Count

90,314 Real Property8,320 Personal Property375 Centrally Assessed

99,009 Total Parcels

Homestead Count

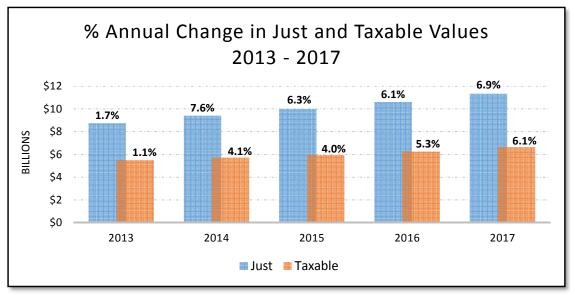
31,738

New Construction


Just **\$79,441,846**Taxable **\$72,523,752**

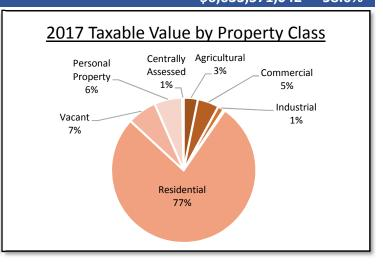
Annexations

Just \$0
Taxable \$0



Just Value		\$11,326,108,163	100%
Assessment Differentials	Reduction		
- Save Our Homes Differential (193.155, F.S.)	\$1,556,450,906		13.7%
- 10% Non-Homestead Assessment Increase Cap (193.1554, 193.1555, F.S.)	\$201,730,041		1.8%
- Agricultural Classification (193.461, F.S.)	\$507,494,872		4.5%
- Conservation Lands (193.501, F.S.)	\$3,900		0.0%
Sub Total	\$2,265,679,719		20.0%
Assessed Value		\$9,060,428,444	80.0%
Exemptions	Reduction		
- \$25,000 Homestead (193.031 (1)(a), F.S.)	\$789,464,589		7.0%
- Additional \$25,000 Homestead (193.031 (1)(b), F.S.)	\$624,221,253		5.5%
- Additional Homestead Age 65 & older up to \$50,000 (196.075, F.S.)	\$108,148,004		1.0%
- Additional Homestead Age 65 & older & 25yr Residence (196.075, F.S.)	\$9,622,956		0.1%
- \$25,000 Tangible Personal Property	\$24,857,795		0.2%
- Governmental Property	\$662,580,253		5.9%
- Institutional Property	\$104,182,687		0.9%
- Others (Widow, Widowers, Disability, Historic, Economic, etc.)	\$103,779,865		0.9%
Sub Total	\$2,426,857,402		21.4%
Taxable Value		\$6,633,571,042	58.6%





Source: Larry Bartlett, Volusia County Property Appraiser