

Ponce Inlet Port Authority

2017 Preliminary Tax Roll

Parcel Count

169,033 Real Property31,913 Personal Property830 Centrally Assessed

201,776 Total Parcels

Homestead Count

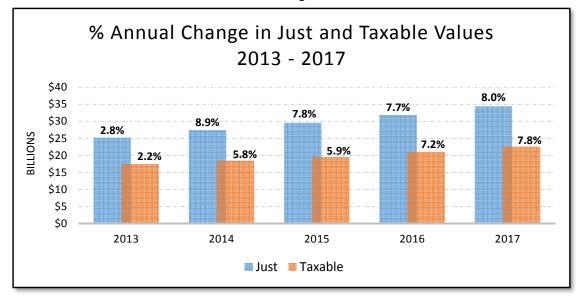
75,262

New Construction


Just **\$357,680,417**Taxable **\$305,032,378**

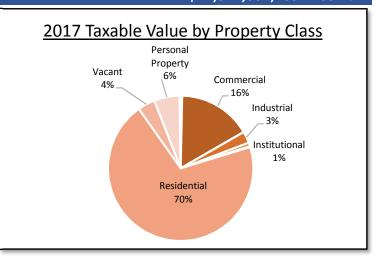
Annexations

Just \$0
Taxable \$0



Just Value		\$34,365,551,002	100%
Assessment Differentials	Reduction		
- Save Our Homes Differential (193.155, F.S.)	\$3,736,610,065		10.9%
- 10% Non-Homestead Assessment Increase Cap (193.1554, 193.1555, F.S.)	\$732,368,549		2.1%
- Agricultural Classification (193.461, F.S.)	\$349,052,097		1.0%
- Conservation Lands (193.501, F.S.)	\$0		0.0%
Sub Total	\$4,818,030,711		14.0%
Assessed Value		\$29,547,520,291	86.0%
Exemptions	Reduction		
- \$25,000 Homestead (193.031 (1)(a), F.S.)	\$1,876,061,772		5.5%
- Additional \$25,000 Homestead (193.031 (1)(b), F.S.)	\$1,583,093,173		4.6%
- Additional Homestead Age 65 & older up to \$50,000 (196.075, F.S.)	\$288,868,970		0.8%
- Additional Homestead Age 65 & older & 25yr Residence (196.075, F.S.)	\$14,813,650		0.0%
- \$25,000 Tangible Personal Property	\$128,425,458		0.4%
- Governmental Property	\$1,613,627,557		4.7%
- Institutional Property	\$1,216,192,153		3.5%
- Others (Widow, Widowers, Disability, Historic, Economic, etc.)	\$254,435,453		0.7%
Sub Total	\$6,975,518,186		20.3%
Tayahle Value		\$22 572 002 105	65.7%





Source: Larry Bartlett, Volusia County Property Appraiser