

## **Parcel Count**

306,033 Real Property 50,561 TPP/Cntrl Asd

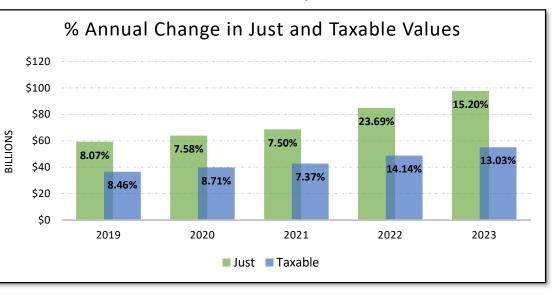
356,594 Total Parcels

**Homestead Count** 


151,348

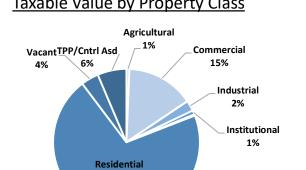
Net Additions/Deletions			
Just	\$1,657,087,127		
Taxable	\$1,416,329,906		

## **Volusia County General Fund** 2023 Preliminary Tax Roll



Just Value		\$97,777,607,358	100%
Assessment Differentials	Reduction		
- Save Our Homes Differential (193.155, F.S.)	\$20,940,153,912		21.4%
- 10% Non-Homestead Assessment Increase Cap (193.1554, 193.1555, F.S.)	\$4,939,234,334		5.1%
- Agricultural Classification (193.461, F.S.)	\$1,202,529,827		1.2%
- Conservation Lands (193.501, F.S.)	\$0		0.0%
- Pollution Control Devices (193.621, F.S.)	\$69,143,820		0.1%
Sub Total	\$27,151,061,893		27.8%
Assessed Value		\$70,626,545,465	72.2%
Exemptions	Reduction		
- \$25,000 Homestead (193.031 (1)(a), F.S.)	\$3,670,195,600		3.8%
- Additional \$25,000 Homestead (193.031 (1)(b), F.S.)	\$3,334,368,178		3.4%
<ul> <li>Additional Homestead Age 65 &amp; older up to \$50,000 (196.075, F.S.)</li> </ul>	\$500,277,501		0.5%
- Additional Homestead Age 65 & older & 25yr Residence (196.075, F.S.)	\$29,090,588		0.0%
<ul> <li>\$25,000 Tangible Personal Property</li> </ul>	\$231,373,923		0.2%
- Governmental Property	\$3,511,332,329		3.6%
- Institutional Property	\$2,874,336,482		2.9%
- Others (Widow, Widowers, Disability, Renewable Energy Source Devices, etc.)	\$1,365,100,033		1.4%
Sub Total	\$15,516,074,634		15.9%
Taxable Value		\$55,110,470,831	56.4%





## Taxable Value by Property Class

71%